Organic carbon storage and benthic consumption in sediments of northern fjords (60-80°N)



Maria Włodarska Kowalczuk^{*1} Agata Zaborska¹ Mikołaj Mazurkiewicz^{1,2} Emilia Jankowska¹

* maria@iopan.gda.pl

1) Institute of Oceanology Polish Academy of Sciences, Sopot, Poland; 2) Centre for Polar Studies, Leading National Research Centre, Sosnowiec, Poland;

Introduction

Fjords have been recently recognized as hotspots of organic carbon burial, with organic carbon burial rates one hundred times larger than the global ocean average, accounting for 11% of annual marine carbon burial globally [Smith RW et al. (2015) Nature Geoscience]. The organic carbon production and processing in coastal waters and sediments are controlled by environmental settings that are likely to be reshaped in the course of the global warming. The fastest and strongest changes are to occur in polar regions. In the present study we compare organic carbon stocks, accumulation and burial in six North Atlantic fjords located along the latitudinal thermal gradients from the southern Norway (60°N) to North of Svalbard (80°N).

Sampling

Sampling in summer 2004 and 2015 from board r/v "Oceania" and r/v

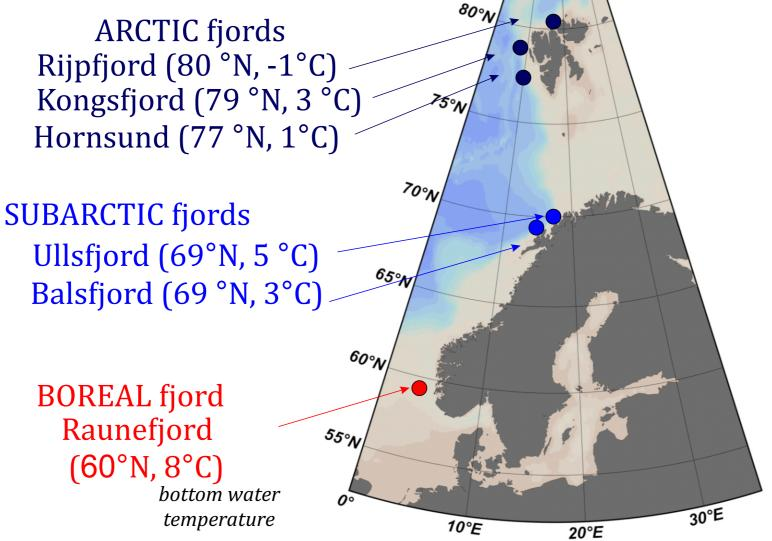
Analyses

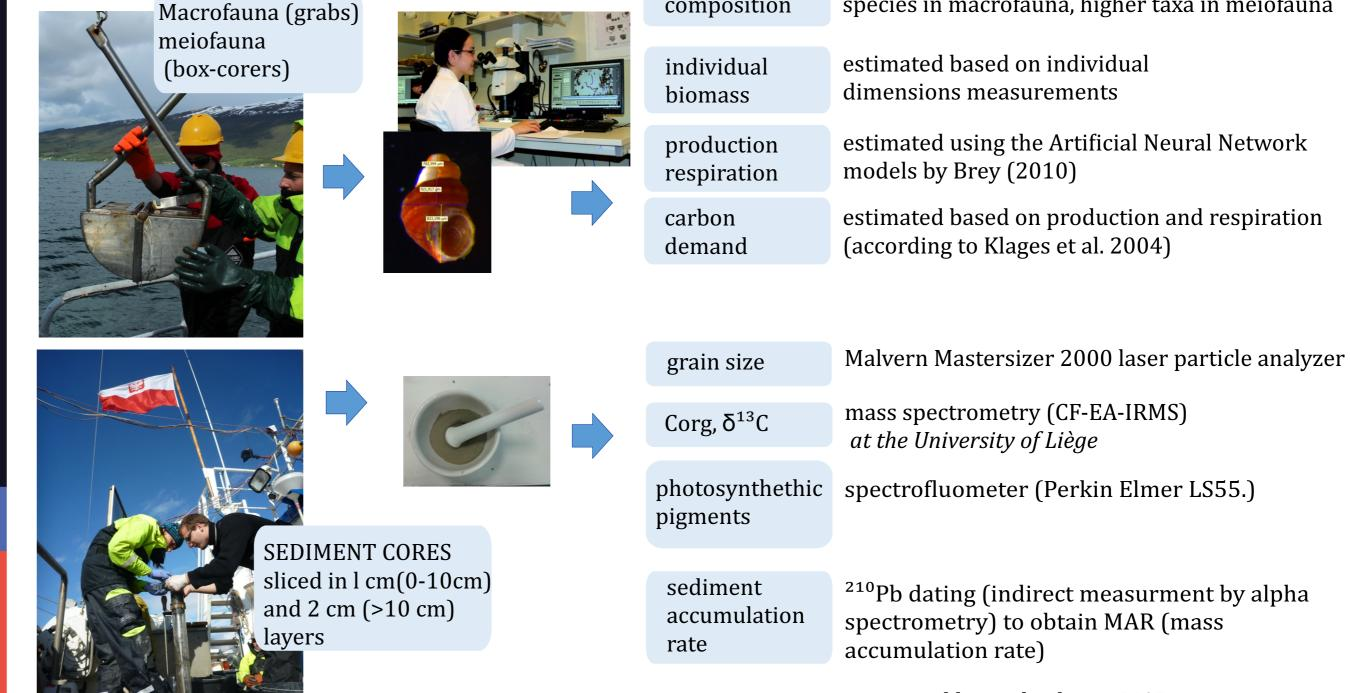
composition species in macrofauna, higher taxa in meiofauna

"Helmer Hansen" at 3-5 stations (depths 150-300 m) in 6 fjords - Arctic (Spitsbergen), subArctic (northern Norway), boreal (southern Norway).



Balsfjord (69 °N, 3°C) **BOREAL** fjord Raunefjord





carbon burial

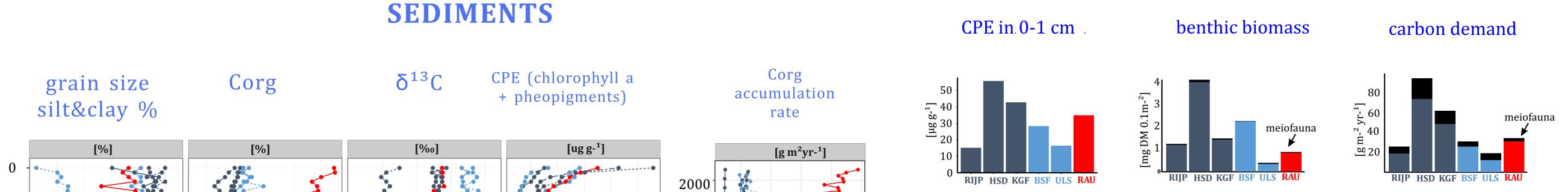
estimated by multiplying MAR by the deepest measured Corg

Results

Layer [cm]

30

40



	fjord	MAR [g m ⁻² yr ⁻¹]	average Corg (0-20cm) [%]	Corg benthic demand [g m ⁻² yr ⁻¹]	Corg burial rate [g m ⁻² yr ⁻¹]
	Rijpfjord	689	1.6	26	10
$\begin{array}{cccccccccccccccccccccccccccccccccccc$	Hornsund	1752	1.6	96	28
	Kongsfjord	2059	1.3	63	26
Rijpfjord Kongsfjord HornsundBallsfjord Ullsfjord Raunefjord	Ullsfjord	1623	1.7	20	29
	Ballsfjord	1330	1.7	29	17
	Raunefjord	3110	3.3	37	85

